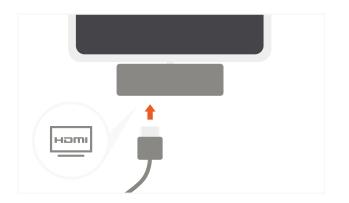
INSTRUCTIONAL GUIDE TYPE-C MOBILE PRO HUB

Plug the hub into the USB-C port on your 2018 iPad Pro or USB-C tablet/smartphone. Not compatible with cases



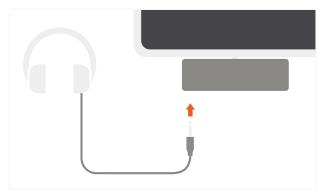
Connect an HDMI external display to the hub's HDMI port.

Requires a direct HDMI to HDMI connection. Refresh rate: 30Hz

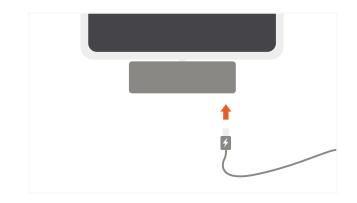




Use 3.5mm headphone jack port to connect wired headphones or headset.

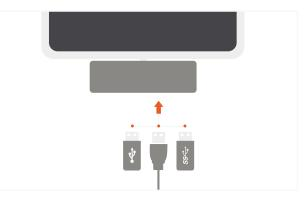


2 Connect a USB-C charging cable to the hub's USB-C PD port to charge your 2018 iPad Pro.



4 Use the USB 3.0 port to connect external keyboards or thumb drives for photographic media transfer (via DCIM folder).

Only supports data transfer from a photographic device. Not compatible with Apple SuperDrive



6 All ports can be used simultaneously. Plug & play – no extra drivers required.

